# **MAGNETIC POP UP COUNTER**



### Size Available 🗾

Dimensions - H 98.5 x W 129 x D 46.5cm Graphic - H 95 x W 206cm

## Recommended Media 🖅

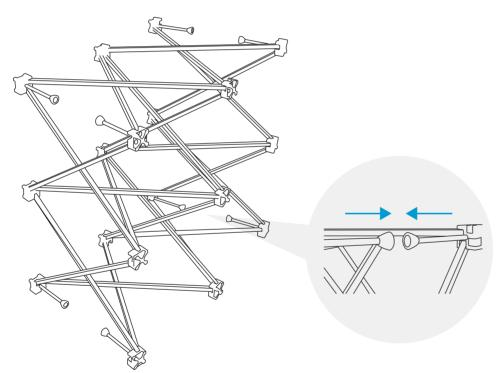
Pop up PVC 400 - 550 micron Laminated Materials up to aprox. 0.4mm Thickness

#### **ASSEMBLY INSTRUCTIONS**

Remove all products from carry bags.

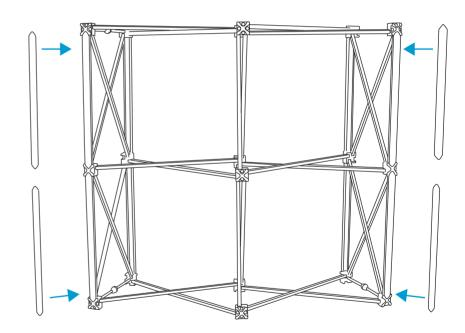


Open the framework until the locking arms lock the frame.





Add the 10 magnetic bars to the front of the pop-up framework.



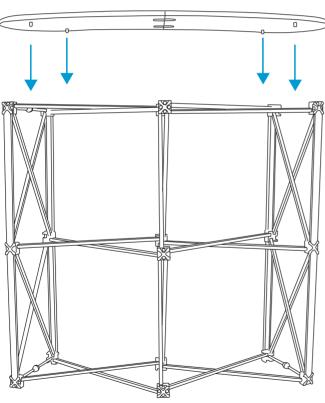
#### **ASSEMBLY INSTRUCTIONS CONTINUED**

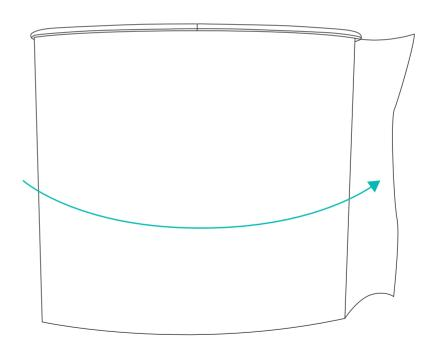


using the locations dowels on the underside to magnetic strip to secure the graphic in place. secure .



Fix the top in the location above the framework Apply your graphic to the framework using the





### **ASSEMBLY INSTRUCTIONS CONTINUED**



Finally place the 4 shelf panels on the middle and lower sections of the framework.

