CURVED FABRIC WALL

Tube Systems

Sizes Available 🛛 🖌

- H 228 x W 248cm
- H 228 x W 298cm
- H 228 x W 398cm
- H 228 x W 498cm
- H 228 x W 598cm

Recommended Media 🗲

- 210gsm Display Polyester
- 230gsm Display Polyester
- 260gsm Display Polyester



ASSEMBLY INSTRUCTIONS

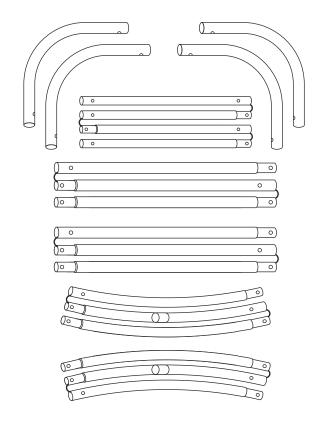
Remove all tubes from the bag and their packaging.

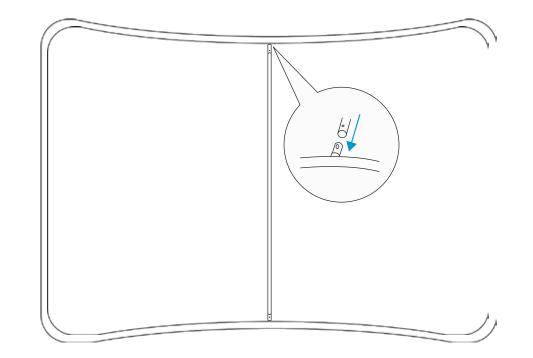
1

Lay out tubes in order of number.

2

Connect the matching male/female numbered tubes by simply pushing them into one another ensuring the spring clip is secured by the finger button.

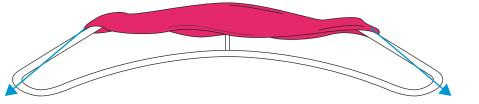




3

Lay your frame on a clean floor or polyethylene sheet so you can apply your graphic. 4

Slide your graphic over the tubes like a sock ensuring that you secure it by fastening the heavy duty zip.



Note: Please use provided gloves before handling graphic

