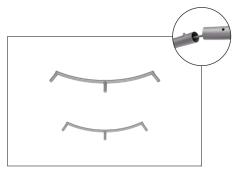


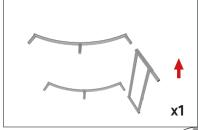
Hardware														Lountertop		Graphics		cessori	es Shipping Case			
IFD-1	3		IFD-22	2								Yes / No			Single or Double-sided		IFD-29	1		CA900		
IFD-2	2		IFD-23	2			/			/		IFD-24	2		None					CA500		
IFD-3	1		IFD-27	2								IFD-26	2		Complete					NYLON BAG		
IFD-4	1		IFD-28	2											Split-ship							
IFD-17	1																					
No.	Quantity	Confirm	No.	Quantity	Confirm	No.	Quantity	Confirm	No.	Quantity	Confirm	No.	Quantity	Confirm		Confirm	No.	Quantity	Confirm	No.	Quantity	Confirm

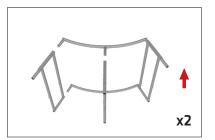
# Set Up Instructions

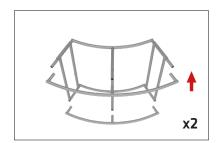
### **IFD-H-02CV HARDWARE**

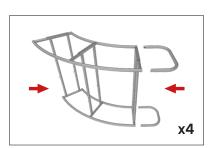
**Step 1:** Assemble base parts and poles by pressing and pushing together. Use hand tool when shown.

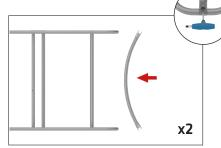


















#### **SHELVES:**

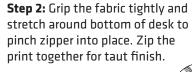
(OPTIONAL) To add shelves to frame, position and level shelf on frame before tightening clamps down with hex tool.

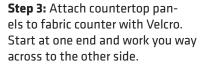


## Set Up Instructions

### **IFD-G-02CV GRAPHIC & COUNTER TOP**

**Step 1:** Unzip print and slide print onto frame like a pillow case.





**Step 4:** Join counter top panels together front and back with black push-on clamps.



