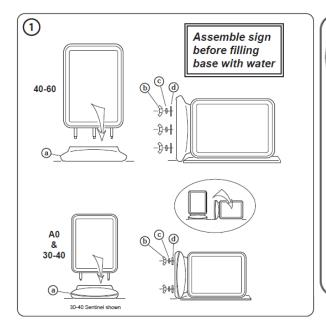
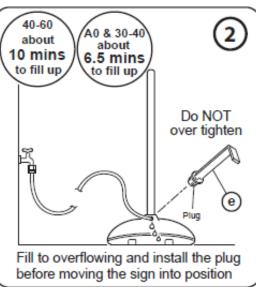
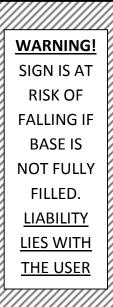
Sentinel - Assembly & Care Instructions

IMPORTANT: 2 people are required for safe assembly of this product



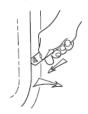






Most Secure Access

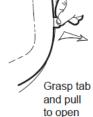
Use the barbed tool (f) supplied to hook behind the panel to open the sign



Easiest Access

Fit the tabs (g) supplied, in the position shown





sign

Open poster panel



Insert poster



Slide poster into top corner position



Apply pressure to sign and close panel



Smooth down panel to finish poster change



Only move the sign using the trolley

