## **Centro** Slatwall


Assembly Instructions









Place base plate on the floor, position lower post centrally over male fitting of base plate (A), and rotate until assembly drops into position, continue rotating clockwise through 90° to secure (B).













Slot clamps of middle 750mm profile into post channels and slide profile onto top of slatwall panel. Close T-Loc levers to secure.



